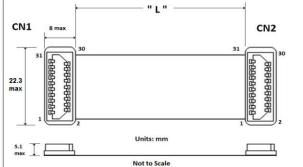



FFC DIMENSIONS: PITCH = 0.5 mm CONDUCTOR WIDTH = 0.30mm CONDUCTOR THICKNESS = 0.035mm TOTAL PITCH = 15 mm WIDTH = 16 mm MARGIN = +/- 0.15








29

30 31

29

30





DWG BY: PT	DATE: 8/7/14	DRAWINGS ARE NOT TO SCALE. ALL DIMENSIONS ARI		
CHK BY:	DATE:	IN INCHES UNLESS OTHERWISE SPECIFIED. AI TOLERANCES ARE +/- 0.50" UNLESS OTHERWIS		
APPR: -	DATE: -	SPECIFIED		
REVISION HISTORY				

	KEVISION TIISTOKT				
REV		DATE	APPROVED		
	Drawing Update	8/7/14	PT		



Quadrangle Products Inc.

Quadrangle Products Inc. 28 Harrison Ave Bldg 16, Suite D, Englishtown, NJ 07726

Tel: 732-792-1234 Fax: 732-792-8305

© Copyright 2006 Quadrangle Products Inc. This document is confidential and proprietary to Quadrangle Products Inc. and shall not be reproduced, copied, used, or issued as the basis of manufacturing and/or sale of equipment, material, or any other item. Quadrangle Products Inc. has the sole and exclusive ownership rights to this document and information contained herein.

QD4560-10