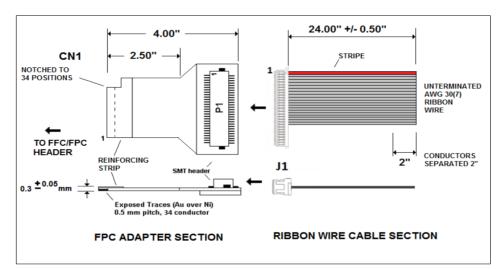
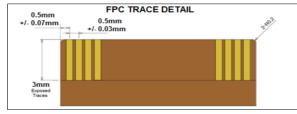
CN1	P1(J1)	WIRE COLOR	
1	2	Gray	
2	1	Stripe	
3	4	Gray	
4	3	Gray	
5	6	Gray	
6	5	Gray	
7	8	Gray	
8	7	Gray	
9	10	Gray	
10	9	Gray	
11	12	Gray	
12	11	Gray	
13	14	Gray	
14	13	Gray	
15	16	Gray	
16	15	Gray Gray Gray Gray	
17	18		
18	17		
19	20		
20	19	Gray	
21	22	Gray	
22	21	Gray	
23	24	Gray	
24	23	Gray	
25	26	Gray	
26	25	Gray	
27	28	Gray	
28	27	Gray	
29	30	Gray	
30	29	Gray	

CN1	P1(J1)	WIRE	
CNI	b1(11)	COLOR	
31	32	Gray	
32	31	Gray	
33	34	Gray	
34	33	Gray	







## **ASSEMBLY INSTRUCTIONS:**

- 1) NOTCH DOWN QD5745
- 2) CUT DOWN UNUSED WIRES AT J1 CONNECTOR ON FLYING LEAD

## CONVERTS FROM 0.50MM PITCH FFC/FPC INTERFACE TO RIBBON WIRE SEE NEXT PAGE FOR PICTURES AND ADDITIONAL INFORMATION

DWG BY: PT	DATE: 9/2/15	DRAWINGS ARE NOT TO SCALE. ALL DIMENSIONS ARE INCHES UNLESS OTHERWISE SPECIFIED. ALL TOLERANCES ARE +/- 0.50" UNLESS OTHERWISE SPECIFIED			
CHK BY:	DATE:				
APPR: -	DATE: -				
	REVISION HIST	ORY			
REV			DATE	APPROVED	
	INITIAL RELEASE		6/27/06	GLR	
	DRAWING UPDATE, LENGTH INCREASE			PT	
	Assembly Instruction Updates		12/1/21	PT	
		•			



Quadrangle Products Inc.
28 Harrison Ave Suite 105,
Englishtown, NJ 07726

Tel:

Tel: 732-792-1234 Fax: 732-792-8305

© Copyright 2006 Quadrangle Products Inc.
This document is confidential and proprietary to Quadrangle Products
Inc. and shall not be reproduced, copied, used, or issued as the basis of
manufacturing and/or sale of equipment, material, or any other item.
Quadrangle Products Inc. has the sole and exclusive ownership rights
to this document and information contained herein.


RT-700G-34-RIB CABLE KIT


## FPC Adapter Part Number:

QD5747AD (33 Conductor Base) (2-33 Conductors When Customized)

## FPC Adapter Part Number:

QD5745AD (50 Conductor Base) (2-50 Conductors When Customized)





Ribbon Wire Flying Lead Part Number (40C): QD6020 (Used with QD5747AD)
Ribbon Wire Flying Lead Part Number (50C): QD6022 (Used with QD5745AD)