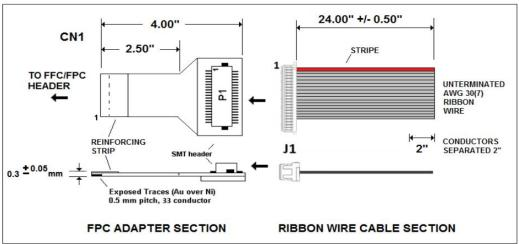

CN1	P1(J1)	WIRE
1	2	Gray
2	1	Stripe
3	4	Gray
4	3	Gray
5	6	Gray
6	5	Gray
7	8	Gray
8	7	Gray
9	10	Gray
10	9	Gray
11	12	Gray
12	11	Gray
13	14	Gray
14	13	Gray
15	16	Gray
16	15	Gray
17	18	Gray
18	17	Gray
19	20	Gray
20	19	Gray
21	22	Gray
22	21	Gray
23	24	Gray
24	23	Gray
25	26	Gray
26	25	Gray
27	28	Gray
28	27	Gray
29	30	Gray
30	29	Gray

CN1	P1(J1)	WIRE
31	32	Gray
32	31	Gray
33	34	Gray
	33	Grav







#### ASSEMBLY INSTRUCTIONS:

1) CUT DOWN UNUSED WIRES AT J1 CONNECTOR ON FLYING LEAD

### CONVERTS FROM 0.50MM PITCH FFC/FPC INTERFACE TO RIBBON WIRE

### SEE NEXT PAGE FOR PICTURES AND ADDITIONAL INFORMATION

DWG BY: PT	DATE: 9/2/15	DRAWINGS ARE NOT TO SCA				
CHK BY:	DATE:	INCHES UNLESS OTHERWISE SPECIFIED. ALL TOLERANCES ARE +/- 0.50" UNLESS OTHERWISE SPECIFIED				
APPR: -	DATE: -					
REVISION HISTORY						
REV			DATE	APPROVED		
	INITIAL RELEASE		6/27/06	GLR		
	DRAWING UPDATE, LENGTH INCREASE		9/2/15	PT		
	Assembly Instructions Update		12/1/21	PT		



Quadrangle Products Inc. 28 Harrison Ave Suite 105, Englishtown, NJ 07726 Tel: 732-792-1234 Fax: 732-792-8305

© Copyright 2006 Quadrangle Products Inc.
This document is confidential and proprietary to Quadrangle Products
Inc. and shall not be reproduced, copied, used, or issued as the basis of
manufacturing and/or sale of equipment, material, or any other item.
Quadrangle Products Inc. has the sole and exclusive ownership rights
to this document and information contained herein.


RT-700G-33-RIB CABLE KIT


## FPC Adapter Part Number:

QD5747AD (33 Conductor Base) (2-33 Conductors When Customized)

# FPC Adapter Part Number:

QD5745AD (50 Conductor Base) (2-50 Conductors When Customized)





Ribbon Wire Flying Lead Part Number (40C): QD6020 (Used with QD5747AD)
Ribbon Wire Flying Lead Part Number (50C): QD6022 (Used with QD5745AD)