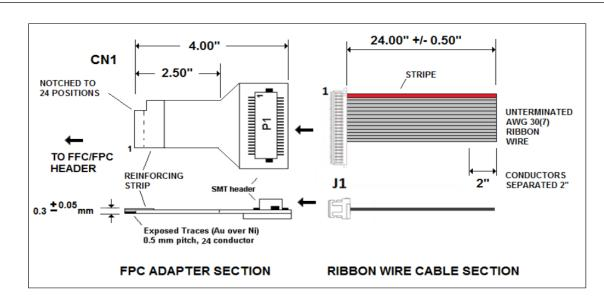
CN1	De (14)	WIRE	
CN1	P1(J1)	COLOR	
1	2	Gray	
2	1	Stripe	
3	4	Gray	
4	3	Gray	
5	6	Gray	
6	5	Gray	
7	8	Gray	
8	7	Gray	
9	10	Gray	
10	9	Gray	
11	12	Gray	
12	11	Gray	
13	14	Gray Gray	
14	13		
15	16	Gray	
16	15	Gray	
17	18	Gray	
18	17	Gray	
19	20	Gray	
20	19	Gray	
21	22	Gray	
22	21	Gray	
23	24	Gray	
24	23	Gray	




ASSEMBLY INSTRUCTIONS:

1) NOTCH DOWN QD5747

DWG BY: PT

2) CUT DOWN UNUSED WIRES AT J1 CONNECTOR ON FLYING LEAD





CONVERTS FROM 0.50MM PITCH FFC/FPC INTERFACE TO RIBBON WIRE

DRAWINGS ARE NOT TO SCALE. ALL DIMENSIONS ARE IN

SEE NEXT PAGE FOR PICTURES AND ADDITIONAL INFORMATION

CHK BY:	DATE:	INCHES UNLESS OTHERWISE SPECIFIED. ALL TOLERANCES ARE +/- 0.50" UNLESS OTHERWISE SPECIFIED			
APPR: -	DATE: -				
	REVISION HIST	ORY			
REV			DATE	APPROVED	
	INITIAL RELEASE		6/27/06	GLR	
	DRAWING UPDATE, LENGTH INCREASE		9/18/15	PT	
	Assembly Instructions Update		12/1/21	PT	
	_	•			
				i e	

DATE: 9/18/15



Quadrangle Products Inc.

Quadrangle Products Inc. 28 Harrison Ave Suite 105, Englishtown, NJ 07726 Tel: 732-792-1234 Fax: 732-792-8305

© Copyright 2006 Quadrangle Products Inc.

This document is confidential and proprietary to Quadrangle Products
Inc. and shall not be reproduced, copied, used, or issued as the basis of

Inc. and shall not be reproduced, copied, used, or issued as the basis of manufacturing and/or sale of equipment, material, or any other item. Quadrangle Products Inc. has the sole and exclusive ownership rights to this document and information contained herein.


RT-700G-24-RIB CABLE KIT


FPC Adapter Part Number:

QD5747AD (33 Conductor Base) (2-33 Conductors When Customized)

FPC Adapter Part Number:

QD5745AD (50 Conductor Base) (2-50 Conductors When Customized)





Ribbon Wire Flying Lead Part Number (40C): QD6020 (Used with QD5747AD)
Ribbon Wire Flying Lead Part Number (50C): QD6022 (Used with QD5745AD)